CMB International Global Markets | Equity Research | Economic Perspectives



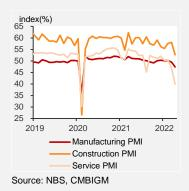
China Economy

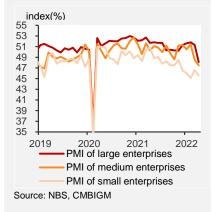
A sharp slump in April amid Covid-zero lockdowns

China's PMI slumped sharply in April as the Covid-zero lockdowns in Shanghai and other cities hurt demand and disrupted supply chains. New orders, business expectations, export orders, imports, material purchase, supply delivery and employment condition all deteriorated, while material costs remained high with some mild declines. We believe the worst time is over as the epidemic condition gradually improves and the policy support becomes stronger. The pace of improvement may be slow in next two months as China still struggles to seek a balance between Covid-zero control and economic resumption in near term. The second half year should see a stronger resumption as the country is better prepared for reopening and the balance further tilts towards the growth.

- PMIs slumped to the lowest levels in more than two years. PMI in manufacturing declined from 49.5% in March to 47.4% in April. The indexes in construction and service respectively dropped from 58.1% and 46.7% in March to 52.7% and 40% in April. The PMIs in April were still higher than the levels in February 2020 when the whole country was in lockdowns. But they dropped to the lowest levels in more than two years as Shanghai is the financial, business and foreign trade hub for China and the Yangtze River Delta region accounted for 25% and 37% in China's GDP and foreign trade flow.
- The worst time is over but economic resumption needs some time. China economy has seen the second downturn cycle since 2H21 due to the property deleveraging, tough regulation in some sectors and the epidemic resurgence. The epidemic and lockdowns in Shanghai and other cities possibly sent China's GDP growth to below 3% in April. We believe the worst time is over as the epidemic condition gradually improves from May and the recent politburo meeting signals stronger policy support to boost the growth. But the economic resumption needs some time as China still struggles to seek a balance between Covid-zero control and economic resumption. The second half year should see a stronger resumption as the country is better prepared for reopening and the balance further tilts towards the growth.
- The April slump was widespread in demand, confidence, foreign trade, supply chains and employment condition. Demand significantly deteriorated as new order index in manufacturing, construction and service respectively declined from 48.8%, 51.2% and 44.7% in March to 42.6%, 45.3% and 36% in April. Confidence further weakened as business expectations in the three sectors dropped from 55.7%, 60.3% and 53.6% in March to 53.3%, 57% and 53% in April. Foreign trade activity also slumped as export order index and import index respectively decreased from 47.2% and 46.9% in March to 41.6% and 42.9% in April. The supply delivery became far slower as the related indexes in manufacturing and service declined sharply from 46.5% and 45.2% in March to 37.2% and 42.8% in April. The employment indexes in manufacturing, construction and service respectively dropped from 48.6%, 50.1% and 46.6% in March to 47.2%, 43.1% and 45.8% in April.
- Material costs & ex-factory prices remained high with mild declines. Material cost indexes in manufacturing, construction & service declined from 66.1%, 61.4% and 54.9% in March to 64.2%, 60.3% and 52.6% in April. Ex-

Bingnan YE, Ph.D (852) 3761 8967 yebingnan@cmbi.com.hk





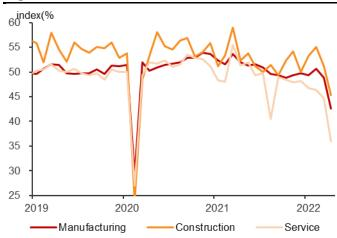


factory price indexes in the three sectors decreased from 56.7%, 54.4% and 50.6% in March to 54.4%, 53.2% and 48.1% in April. The epidemic and lockdowns have a mixed impact on the inflation as they hurt demand and disrupt supply as the same time. The impact should vary by sector. The April gauge in material costs and ex-factory prices points to a slowdown of PPI and service inflation in April.





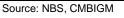
Figure 2: Business Expectation Index











Manufacturing

70 index(%)

65

60

55

50

45

40

2019



2021

Construction

2022

Service

2020

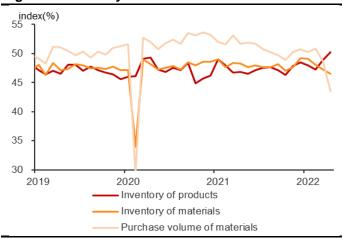
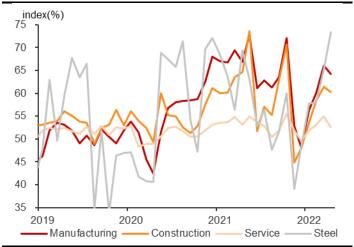
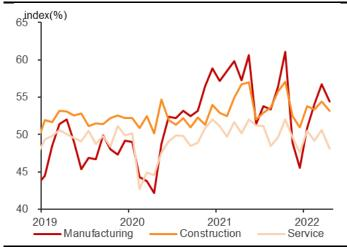


Figure 5: Material Cost Index



Source: NBS, CMBIGM

Figure 6: Ex-factory Price Index



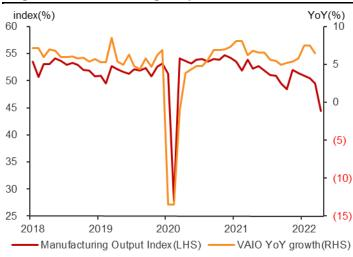
Source: NBS, CMBIGM

Source: NBS, CMBIGM

Source: NBS, CMBIGM

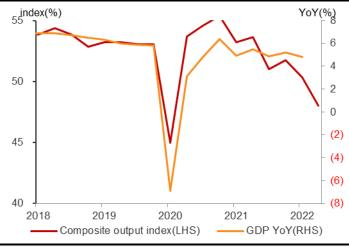












Source: NBS, CMBGM

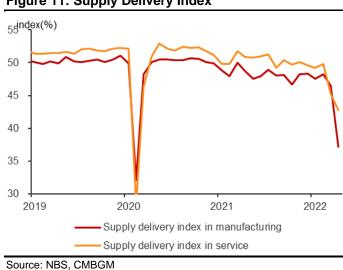
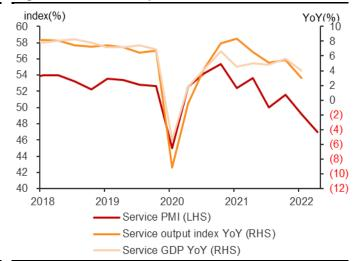


Figure 11: Supply Delivery Index

Figure 8: Service Output Index



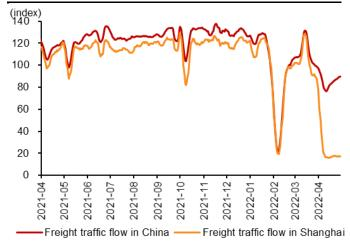
Source: NBS, CMBGM

Figure 10: Employment Index



Source: NBS, CMBGM

Figure 12: Freight Traffic Flow Index



Source: Wind, CMBGM



Disclosures & Disclaimers

Analyst Certification

The research analyst who is primary responsible for the content of this research report, in whole or in part, certifies that with respect to the securities or issuer that the analyst covered in this report: (1) all of the views expressed accurately reflect his or her personal views about the subject securities or issuer; and (2) no part of his or her compensation was, is, or will be, directly or indirectly, related to the specific views expressed by that analyst in this report.

Besides, the analyst confirms that neither the analyst nor his/her associates (as defined in the code of conduct issued by The Hong Kong Securities and Futures Commission) (1) have dealt in or traded in the stock(s) covered in this research report within 30 calendar days prior to the date of issue of this report; (2) will deal in or trade in the stock(s) covered in this research report 3 business days after the date of issue of this report; (3) serve as an officer of any of the Hong Kong listed companies covered in this report; and (4) have any financial interests in the Hong Kong listed companies covered in this report.

CMBIGM Ratings BUY HOLD SELL NOT RATED	: Stock with potential return of over 15% over next 12 months : Stock with potential return of +15% to -10% over next 12 months : Stock with potential loss of over 10% over next 12 months : Stock is not rated by CMBIGM
OUTPERFORM	: Industry expected to outperform the relevant broad market benchmark over next 12 months
MARKET-PERFORM	: Industry expected to perform in-line with the relevant broad market benchmark over next 12 months
UNDERPERFORM	: Industry expected to underperform the relevant broad market benchmark over next 12 months

CMB International Global Markets Limited

Address: 45/F, Champion Tower, 3 Garden Road, Hong Kong, Tel: (852) 3900 0888 Fax: (852) 3900 0800

CMB International Global Markets Limited ("CMBIGM") is a wholly owned subsidiary of CMB International Capital Corporation Limited (a wholly owned subsidiary of China Merchants Bank)

Important Disclosures

There are risks involved in transacting in any securities. The information contained in this report may not be suitable for the purposes of all investors. CMBIGM does not provide individually tailored investment advice. This report has been prepared without regard to the individual investment objectives, financial position or special requirements. Past performance has no indication of future performance, and actual events may differ materially from that which is contained in the report. The value of, and returns from, any investments are uncertain and are not guaranteed and may fluctuate as a result of their dependence on the performance of underlying assets or other variable market factors. CMBIGM recommends that investors should independently evaluate particular investments and strategies, and encourages investors to consult with a professional financial advisor in order to make their own investment decisions.

This report or any information contained herein, have been prepared by the CMBIGM, solely for the purpose of supplying information to the clients of CMBIGM or its affiliate(s) to whom it is distributed. This report is not and should not be construed as an offer or solicitation to buy or sell any security or any interest in securities or enter into any transaction. Neither CMBIGM nor any of its affiliates, shareholders, agents, consultants, directors, officers or employees shall be liable for any loss, damage or expense whatsoever, whether direct or consequential, incurred in relying on the information contained in this report. Anyone making use of the information contained in this report does so entirely at their own risk.

The information and contents contained in this report are based on the analyses and interpretations of information believed to be publicly available and reliable. CMBIGM has exerted every effort in its capacity to ensure, but not to guarantee, their accuracy, completeness, timeliness or correctness. CMBIGM provides the information, advices and forecasts on an "AS IS" basis. The information and contents are subject to change without notice. CMBIGM may issue other publications having information and/ or conclusions different from this report. These publications reflect different assumption, point-of-view and analytical methods when compiling. CMBIGM may make investment decisions or take proprietary positions that are inconsistent with the recommendations or views in this report.

CMBIGM may have a position, make markets or act as principal or engage in transactions in securities of companies referred to in this report for itself and/or on behalf of its clients from time to time. Investors should assume that CMBIGM does or seeks to have investment banking or other business relationships with the companies in this report. As a result, recipients should be aware that CMBIGM may have a conflict of interest that could affect the objectivity of this report and CMBIGM will not assume any responsibility in respect thereof. This report is for the use of intended recipients only and this publication, may not be reproduced, reprinted, sold, redistributed or published in whole or in part for any purpose without prior written consent of CMBIGM. Additional information on recommended securities is available upon request.

For recipients of this document in the United Kingdom

This report has been provided only to persons (I)falling within Article 19(5) of the Financial Services and Markets Act 2000 (Financial Promotion) Order 2005 (as amended from time to time)("The Order") or (II) are persons falling within Article 49(2) (a) to (d) ("High Net Worth Companies, Unincorporated Associations, etc.,) of the Order, and may not be provided to any other person without the prior written consent of CMBIGM.

For recipients of this document in the United States

CMBIGM is not a registered broker-dealer in the United States. As a result, CMBIGM is not subject to U.S. rules regarding the preparation of research reports and the independence of research analysts. The research analyst who is primary responsible for the content of this research report is not registered or qualified as a research analyst with the Financial Industry Regulatory Authority ("FINRA"). The analyst is not subject to applicable restrictions under FINRA Rules intended to ensure that the analysts is not affected by potential conflicts of interest that could bear upon the reliability of the research report. This report is intended for distribution in the United States solely to "major US institutional investors", as defined in Rule 15a-6 under the US, Securities Exchange Act of 1934, as amended, and may not be furnished to any other person in the United States. Each major US institutional investor that receives a copy of this report by its acceptance hereof represents and agrees that it shall not distribute or provide this report to any other person. Any U.S. recipient of this report wishing to effect any transaction to buy or sell securities based on the information provided in this report should do so only through a U.S.-registered broker-dealer.

For recipients of this document in Singapore

This report is distributed in Singapore by CMBI (Singapore) Pte. Limited (CMBISG) (Company Regn. No. 201731928D), an Exempt Financial Adviser as defined in the Financial Advisers Act (Cap. 110) of Singapore and regulated by the Monetary Authority of Singapore. CMBISG may distribute reports produced by its respective foreign entities, affiliates or other foreign research houses pursuant to an arrangement under Regulation 32C of the Financial Advisers Regulations. Where the report is distributed in Singapore to a person who is not an Accredited Investor, Expert Investor or an Institutional Investor, as defined in the Securities and Futures Act (Cap. 289) of Singapore, CMBISG accepts legal responsibility for the contents of the report to such persons only to the extent required by law. Singapore recipients should contact CMBISG at +65 6350 4400 for matters arising from, or in connection with the report.